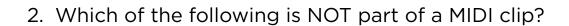
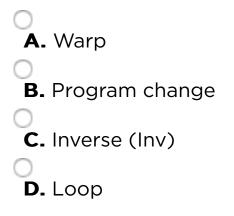
<u>Access eBook (http://rrfedu.activetextbook.com/)</u>

Turn in Assignment for M1: Lesson 4 - Recording and Editing MIDI

1. Which of the following is NOT a way to create a new MIDI clip?

M1: Lesson 4 - Recording and Editing MIDI - Quiz



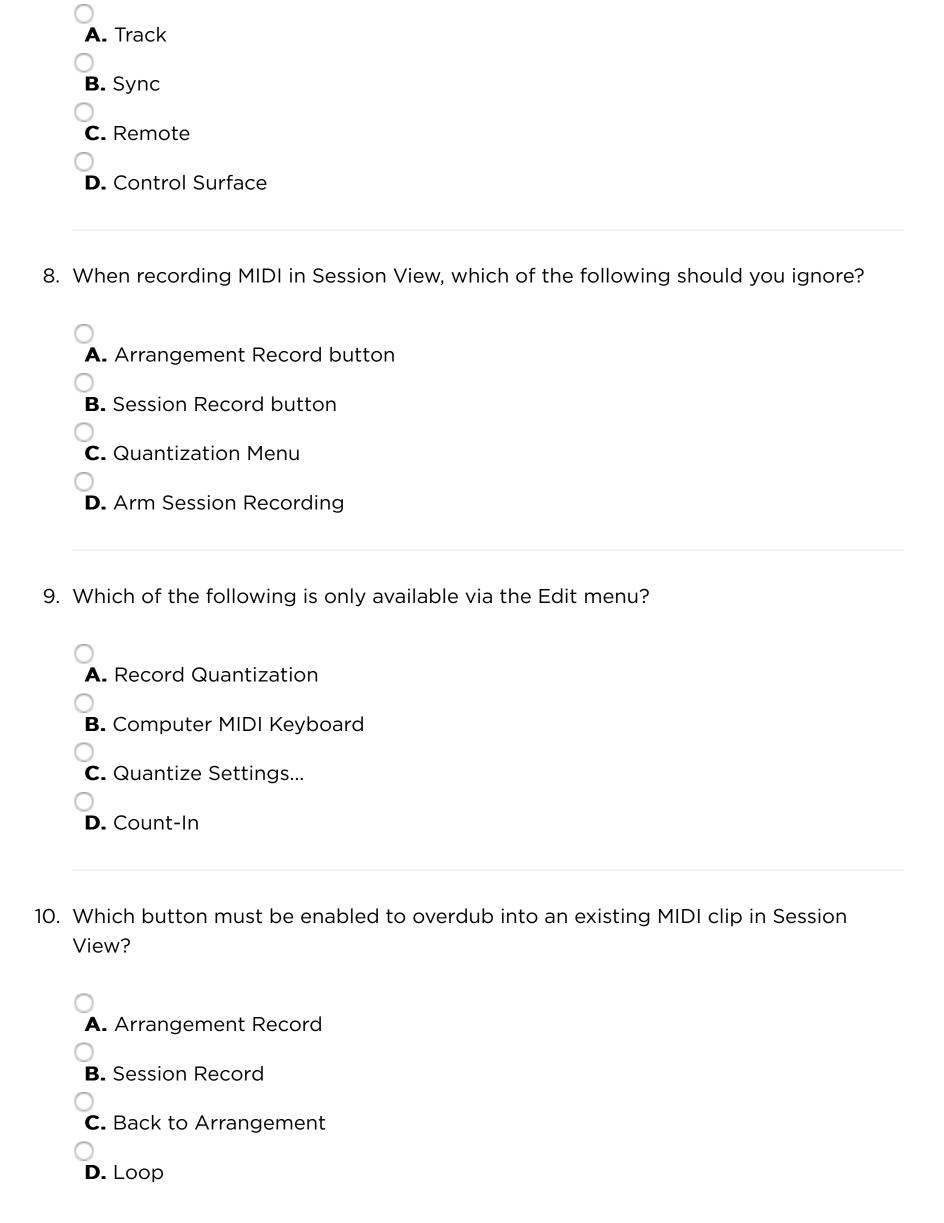


3. To select and move MIDI notes, Draw Mode should be on.

A. True

	B. False				
4.	If you enable fold in the MIDI Note Editor				
	A. you will only see the piano keys for notes that you are using.				
	B. you will see the names of sounds loaded into Impulse slots.				
	C. you will see the names of sounds loaded into Drum Rack pads. D. All of the above				
-	When using the Computer MIDI Keyboard which of the following moves the keyboard up or down by octaves?				
	A. WETYUO				
	B. ASDFGHJKL				
	C. ZX				
	D. CV				
S.	If you want to hear the notes you are playing into a MIDI track, but the track is not record-armed, the monitor must be set to				
	O A. In				
	B. Auto				
	C. Off				
	D. You will always hear the input on a track.				
7.	To MIDI map controllers, which of the following must be enabled in the MIDI Sync				

preferences?



Attachment

Attach a File

Choose File no file selected

Save Your Work



Note: Assignment will not be submitted unless you check "Complete". This assignment must also be turned in to your mentor.